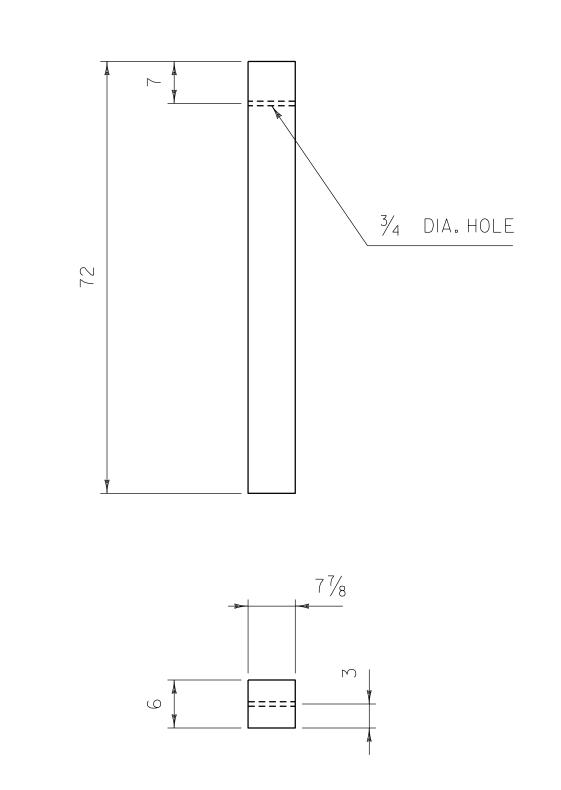
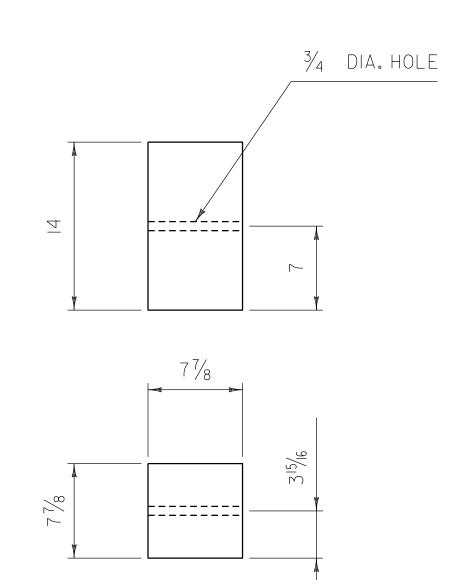


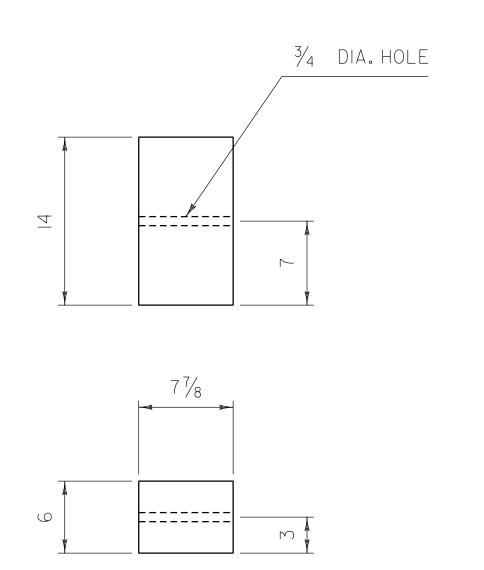
## **CONTROLLED RELEASING TERMINAL** (CRT) TIMBER POST (PDE09)



**TIMBER GUARDRAIL POST (PDE07)** 



TRANSITION SPACER BLOCKOUTS (PDB07)



## W-BEAM TIMBER BLOCKOUT (PDB01)

POST AND BLOCKOUT DETAILS FOR STEEL BEAM GUARDRAIL, GALVANIZED



4. ALL DIMENSIONS IN INCHES.

**GENERAL NOTES:** 

I. ALL MATERIAL DESIGNATIONS ARE AS IDENTIFIED IN "A GUIDE TO STANDARDIZED HIGHWAY BARRIER HARDWARE" AS PUBLISHED BY THE

"AMERICAN ASSOCIATION OF STATE AND HIGHWAY TRANSPORTATION OFFICIALS" (AASHTO), ASSOCIATED GENERAL CONTRACTORS OF AMERICA (AGC) AND THE AMERICAN ROAD AND TRANSPORTATION BUILDERS ASSOCIATION (ARTBA).

2. CRT TIMBER POSTS SHALL BE INSTALLED SO THAT THE CENTER OF THE TOP  $3^{1}\!\!/_{2}$  INCH HOLE IS AT GROUND LEVEL.

ACCORDANCE WITH AASHTO MI33 AFTER ALL HOLES ARE DRILLED AND END CUTS ARE MADE.

3. ALL TIMBER SHALL RECEIVE A PRESERVATION TREATMENT IN

HIGHWAY SAFETY & DESIGN DETAIL

HSD-621.01

DESCRIPTION DATE JUN. 9, 2015 ORIGINAL APPROVAL OTHER DETAILS REQUIRED: NONE

DETAILS APPROVED FOR USE BY HIGHWAY SAFETY & DESIGN